

### WOOD DOORS

There's nothing like the warmth and beauty of a well-crafted wood carriage door – abundant with rich detailing and styling - to enhance your home's curb appeal. Your Medallion series door can be created to transform a totally unique idea into reality with uncompromising Artisan quality.

## MEDALLION Series offers Flexibility



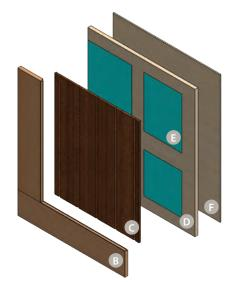


Swing style, 16 lites, arch top, 2 V-Groove panels, Z-bucks

Swing style, 16 lites,



A Simulated divided lites feature exterior and interior grilles. TDL available.



B Frame overlay is milled with profiled edges to add elegant detailing.

- **C** 3/8" Flat Tricoya<sup>®</sup> panels, wood raised panel or t&g panels.
- D Standard Hem-fir frame.
- Foam insulation contributes to a total calculated frame R-value of 9.1..
- 1/4" Marine-grade Backer Plywood Panel

#### Features

- A Medallion door is our finest wood door delivering the elegance and beauty
  - of a stained, real-wood door or a carefully crafted paint-grade door.
- Our stain-grade doors are available in our standard, select wood species that include Red Grandis, Sapele Mahogany, Spanish Cedar and Western Red Cedar.
- Custom wood species are easily accommodated depending upon your design and the availability of appropriate sizes. Just ask for the species of your choice.
- Need a custom-size door? No problem. A wood door is easily customized to fit any size opening.

#### **Standard Construction Specifications**

- Core frames are constructed using Hem-fir lumber and rails with a urethane insulated foam core. Mahogany Luan backer panels are pressure laminated for added strength.
- Frame overlay stiles and rails are coped and mechanically joined with hidden joinery for tight seams and are high-pressure bonded to the core frame.
- Artisan's proprietary lamination process allows the face frame and core frame attachment to eliminate exterior fastener filler marks.
- Simulated divided lites with both exterior and interior grilles have profiled edge milling for a rich, architectural look. True divided lites are also available.
- Standard glazing is double-strength clear glass.
- Bottom astragal is an EPDM rubber mounted in an aluminum retainer.
- On the cover: The doors are Trifold style, arch top, 18 lites, 3 beaded panels, Z-bucks.



2 panels, V-buck

**fff** 

mm

OL-AT-3VE

ШХ

Trifold Style

NE-TF-6L-6FF

Swing style, 16 mullioned lites, 4 raised panels



Swing style, 8 lites, 2 panels

THE MEDALLION SERIES

IS ARTISAN'S TRULY FLEXIBLE,

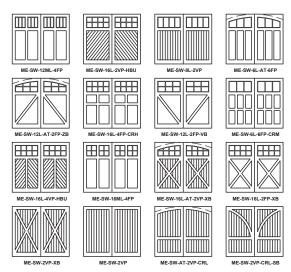
WOOD CARRIAGE-STYLE DOOR.

FROM PAINT GRADE TO STAIN GRADE,

FROM TRADITIONAL TO MODERN,

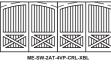
FROM WOOD SPECIES TO METAL ACCENTS.

YOUR MEDALLION DOOR CAN BE CUSTOMIZED YOUR WAY.



Examples for Swing Style Design Options

#### ME-TF-18L-AT-3FF ME-TF-12L-3FP-CRH E-TE-18L-3VP-CRH Æ



Double Doors



Red Grandis



Spanish Cedar

Western Red Cedar



Sapele Mahogany

Note: A double door is 12'-0" or wider.



## PANEL OPTIONS

- Flat, Marine-grade panels
- Tricoya<sup>®</sup> brand V-Groove panels, paint grade
- Stain-grade tongue & groove panels; choose from beaded, flush, V-groove or square in either vertical or horizontal orientation
- · Raised solid-wood panels
- Extira® brand raised panels, paint grade
- Herringbone orientation (45-degree angle) on any panel





Flat Panels

V-Groove panels



Flush T&G





**Beaded Panels** 



Beaded Herringbone



V-Groove Herringbone



Extira<sup>®</sup> Raised Panel

# SELECT YOUR TOP SECTION, GLASS, AND TRIM.

#### **Top Section Options**

- True divided lites with individual panes of glass and an integral sash, interior stops and window unit frame handcrafted like no others.
- Mullioned lites.
- Custom glass configurations with simulated or true divided lites.
- Arch top with standard or custom radius.
- Specialty glass with countless options, please visit our website to view selection.





Metallic painted

#### **Decorative Trim Upgrade Options**

- Cross Buck (X-Buck)
- V-Buck
- Cross Rail
- Sprung Diagonal Boards
- Wide Center Bead

Z-Buck (A-Buck)

- Chamfered Edges
- False Center Post

Here are some examples of different trim boards, please visit our door drawing library at artisandoorworks.com to see all the available options.



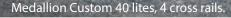






Swing style, 16 lites with arch top, 8 flat panels. Heart tip decorative hardware.







V-Buck

Cross Buck

Cross Rails

Diagonal Buck

## Finishing Your Door

Your Artisan door comes unfinished unless you purchase a factory-applied finishing upgrade option.

- Prime only 2 coats of primer
- Artisan standard paint color 2 coats of primer, 2 coats of finish paint color
- Custom paint color 2 coats of primer, 2 coats custom of paint color
- EnduraFinish stain 12 Artisan standard stain colors to choose from
- Sansin Enviro Stain\*. For complete color selection go to sansin.com/color



#### **Field Finishing**

All field finishing must be done within 10 days of door delivery. All door sections must be finish sanded before applying paint or stain.

**Field staining:** Follow manufacturer's directions for applying the exterior grade stain product you have selected.

**Field painting:** Use a high-quality, exterior-grade latex paint product and follow the manufacturer's application instructions. Apply 2 coats of primer to all 6 sides of each door section. Apply 2 coats of your finish color. Dark paint colors with a light reflective value below 60 can create excessive solar heat gain and will void the product warranty. Doors must be completely finished prior to installation in order to maintain the warranty.

\*Sansin Enviro Stain's nano technology process atomizes high quality pigments into tiny particles that combine with protective oils and rezins on a molecular level to create a vibrant and long lasting finish. Comes with a 3-year Factory Warranty. An added top coat during the first year extends the finish warranty to 7 years. Endura<sup>®</sup> Finish Stain - For stain-grade doors only.





## Finishing Touches & Accessories



#### **Overhead Track Options:**

- 15 in Radius track, 15 inch minimum headroom
- 20 in Radius track, 20 inch minimum headroom
- 32 in Radius track, 32 inch minimum headroom
- 6 in Low Headroom, Front Torsion, 9 inch min. headroom
- 3 in Low Headroom, Front Torsion, 7 inch min. headroom
- · Hi-Lift track, provide floor to ceiling clearance measurement

#### Door Jambs

Matching wood species door jambs and casings are available to further enhance your garage door opening.

#### **Door Stops & Seals**

Door stops can be purchased to match the wood species, color, and finish of your door. Seals come in 4 colors to coordinate with your door and trim colors. Stops and seals provide for a tight weather-resistant. seal around your door opening.

#### **Decorative Hardware**


Artisan decorative hardware is a great add-on accessory that will enhance the beauty and curb appeal of your door. Check on our website for more details about the selection of decorative hardware we offer.



Note: A draw bar operator requires an additional 3" clearance.

. From the top: Tulip Strap, Heart Strap and Bean Strap

Go to Artisandoorworks.com for more details on products and accessories.





975 Hemlock Road, Morgantown, Pa 19543 888-913-9170 | Fax: 610-913-6036 artisandoorworks.com

©2021 Artisan Custom Doorworks, Artisan reserves the right to modify models and specifications without notice.